Colonial

De conformidad con lo establecido en el artículo 228 del texto refundido de la Ley del Mercado de Valores (la "Ley del Mercado de Valores") aprobado por el Real Decreto Legislativo 4/2015, de 23 de octubre, Inmobiliaria Colonial, SOCIMI, S.A. ("Colonial" o la "Sociedad") comunica el siguiente

OTRA INFORMACIÓN RELEVANTE

Como continuación a la comunicación de información relevante publicada con fecha 27 de julio de 2020 con número de registro 3635, Colonial remite documentación de soporte a la presentación a analistas e inversores relativa a los resultados correspondientes al primer semestre de 2020, que se celebrará hoy miércoles día 29 de julio de 2020 a las 19:30 horas (CET) a través de un webcast.

Los datos de conexión a la conferencia se detallan a continuación:

Desde España: +34911140101 + Pin Code 52982832# Desde Francia: +33 185654601 + Pin Code: 52982832# Desde Holanda: +31207095119 + Pin Code 52982832#

Desde el Reino Unido: +442071943759 + Pin Code 52982832#

Desde USA: +1 6467224916 + Pin Code 52982832#

La presentación online será visible a través del siguiente link:

https://onlinexperiences.com/Launch/QReg/ShowUUID=912B12CE-1398-4EF4-89B6-344BD91774B1

Adicionalmente, la presentación de resultados estará disponible en la página web de la Sociedad.

En Madrid, a 29 de julio de 2020.

Colonial

First Half Results 2020

July 2020





By attending this presentation and receiving this document, you are agreeing to be bound by the following limitations. Any failure to comply with these restrictions may constitute a violation of applicable securities laws and/or may result in civil, administrative or criminal liabilities.

This document is strictly confidential and is being furnished to you solely for your information. It may not be reproduced, or redistributed to any other person, and it may not be published, in whole or in part, for any purpose.

The information contained in this presentation ("Presentation") has been prepared by Inmobiliaria Colonial, SOCIMI S.A. (the "Company") and has not been independently verified and will not be updated. No representation, warranty or undertaking, express or implied, is made as to, and no reliance should be placed on, the fairness, accuracy, completeness or correctness of the information or opinions contained herein and nothing in this Presentation is, or shall be relied upon as, a promise or representation. None of the Company nor any of its employees, officers, directors, advisers, representatives, agents or affiliates shall have any liability whatsoever (in negligence or otherwise, whether direct or indirect, in contract, tort or otherwise) for any loss howsoever arising from any use of this Presentation or its contents or otherwise arising in connection with this Presentation.

This Presentation is for information purposes only and is incomplete without reference to, and should be viewed solely in conjunction with, the oral briefing provided by the Company and the Company's publicly available information. The information and opinions in this presentation are provided as at the date hereof and subject to change without notice. It is not the intention to provide, and you may not rely on these materials as providing, a complete or comprehensive analysis of the Company's financial or trading position or prospects.

This Presentation does not constitute investment, legal, accounting, regulatory, taxation or other advice and does not take into account your investment objectives or legal, accounting, regulatory, taxation or financial situation or particular needs. You are solely responsible for forming your own opinions and conclusions on such matters and for making your own independent assessment of the Company. You are solely responsible for seeking independent professional advice in relation to the Company. No responsibility or liability is accepted by any person for any of the information or for any action taken by you or any of your officers, employees, agents or associates on the basis of such information.

This Presentation contains financial information regarding the businesses and assets of the Company. Such financial information may not have been audited, reviewed or verified by any independent accounting firm. The inclusion of such financial information in this Presentation or any related presentation should not be regarded as a representation or warranty by the Company, its affiliates, advisors or representatives or any other person as to the accuracy or completeness of such information's portrayal of the financial condition or results of operations by the Company and should not be relied upon when making an investment decision. Certain financial and statistical information in this document has been subject to rounding off adjustments. Accordingly, the sum of certain data may not conform to the expressed total.


Certain statements in this Presentation are forward-looking. By their nature, forward-looking statements involve a number of risks, uncertainties and assumptions which could cause actual results or events to differ materially from those expressed or implied by the forward-looking statements. These include, among other factors, changing economic, business or other market conditions, changing political conditions and the prospects for growth anticipated by the Company's management. These and other factors could adversely affect the outcome and financial effects of the plans and events described herein. Forward-looking statements contained in this Presentation and based upon past trends or activities should not be taken as a representation that such trends or activities will continue in the future. The Company does not undertake any obligation to update or revise any forward-looking statements, whether as a result of new information, future events or otherwise.

The market and industry data and forecasts included in this Presentation were obtained from internal surveys, estimates, experts and studies, where appropriate as well as external market research, publicly available information and industry publications. The Company, it affiliates, directors, officers, advisors and employees have not independently verified the accuracy of any such market and industry data and forecasts and make no representations or warranties in relation thereto. Such data and forecasts are included herein for information purposes only. Accordingly, undue reliance should not be placed on any of the industry or market data contained in this Presentation.

NEITHER THIS DOCUMENT NOR ANY OF THE INFORMATION CONTAINED HEREIN CONSTITUTES AN OFFER OF PURCHASE, SALE OR EXCHANGE, NOR A REQUEST FOR AN OFFER OF PURCHASE, SALE OR EXCHANGE OF SECURITIES, OR ANY ADVICE OR RECOMMENDATION WITH RESPECT TO SUCH SECURITIES.



01	Highlights
02	Covid-19 - Client Management
03	Market Update
04	Operational performance
05	Financial performance
06	Non Financial Highlights - ESG
07	Prime Positioning enhances Resilience
08	Conclusion



Solid results with resilient Q2





SOLID FIRST HALF RESULTS

- > Total Shareholder Return 2019 of +8.4% YoY
- > EPRA NAV of €11.21€ per share: +7% YoY
- > Gross Asset Value of €12.2bn, +4% like-for-like YoY
- > Gross Rental Income of €177m, +1% like-for-like
- > Net Rental Income of €165m, +4% like-for-like
- > Recurring earnings of €83m, +20% YoY
- > Recurring EPS of €16.24cts. per share, +20%
- > Group Net Profit of €(26)m

SOLID FUNDAMENTALS - RESILIENT PRIME POSITIONING

- > Occupancy of 96%
- > Letting activity ongoing with good terms
- > Positive Release Spreads and Rental Growth
- > Project Pipeline with 33% pre-lets
- > Disposal of non-core assets on track

01 Highlights

Colonial

Financial Results remain solid in Q2 – Defensive prime positioning

- > Total Annual Shareholder Return of +8.4%, flat in 1H 20
- > Net Asset Value of 11.21€/share +6.5%
- > Recurring EPS of 16.24€Cts/ share, +20%

Total Annual Return - € per share	1H 20	6M	YoY
TOTAL SHAREHOLDER RETURN		(0.5%)	+8.4%
EPRA NAV - €/share growth	11.21	(2.2%)	+6.5%

Profit & Loss - €m	1H 20	YoY Var
Gross Rental Income	€177m	+2% LFL
Net Rental Income	€165m	+5% LFL
Recurring Net Profit	€83m	+20%
Recurring EPS	€16.24cts/share	+20%

Strong Capital Value Growth (GAV)	1H 20	6M	YoY
Group like-for-like	€12,164m	(0.2%)	+4%
Madrid like-for-like		(2%)	+1%
Barcelona like-for-like		(2%)	+5%
Paris like-for-like		+1%	+6%

Balance sheet - €m	1H 20	YoY Var
GAV Group	€12,164m	+4 LFL
EPRA NAV	€5,697m	+6.5%

A solid capital structure	06/20
LTV	36.6%
Liquidity	€2,488m
Rating S&P	BBB+ Stable

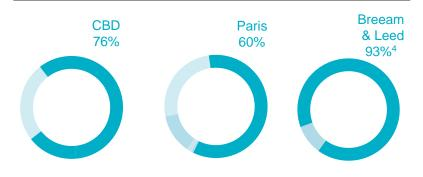
01 Highlights

- Solid fundamentals driving top line growth
- > Outstanding NRI Like for Like growth of +4%
- > Double digit Release Spread & Superior Rental Growth
- > Strong CBD positioning with high Paris exposure

Solid Fundamentals		1H 20
EPRA Vacancy		4%
Volume of sq m signed		42,247
# transactions signed		32
Outstanding GRI like for like	1H 20	YoY Var
Group like-for-like ³	€177m	+1%
Offices Like-for-Like ^{3 & 5}	€172m	+3%
Madrid like-for-like ³		+7%
Barcelona like-for-like ³		+9%
Paris like-for-like ³		(0.8%)
Outstanding NRI like for like	1H 20	YoY Var
Group like-for-like ³	€165m	+4%
Offices Like-for-Like ^{3 & 5}	€161m	+5%
Madrid like-for-like ³		+16%
Barcelona like-for-like ³		+14%
Paris like-for-like ³		(1%)

Rental prices signed vs previous rents

Unparalleled Prime Positioning



Capturing Rental Price Increases

Double-digit release Spread ¹	+29%
Barcelona	+54%
Madrid	+15%
Paris	+14%
Strong rental growth ²	+9%
Barcelona	+8%
Madrid	+6%
Paris	+10%

Colonial

Rental prices signed vs ERV 12/19

⁽³⁾ EPRA like-for-like variance based on EPRA BPR methodology

Office portfolio in operation with Leed & Breeam certificates

Office portfolio + Prime retail of Galeries Champs Elysées and DAU Pedralbes



Limited Covid-19 impact YTD



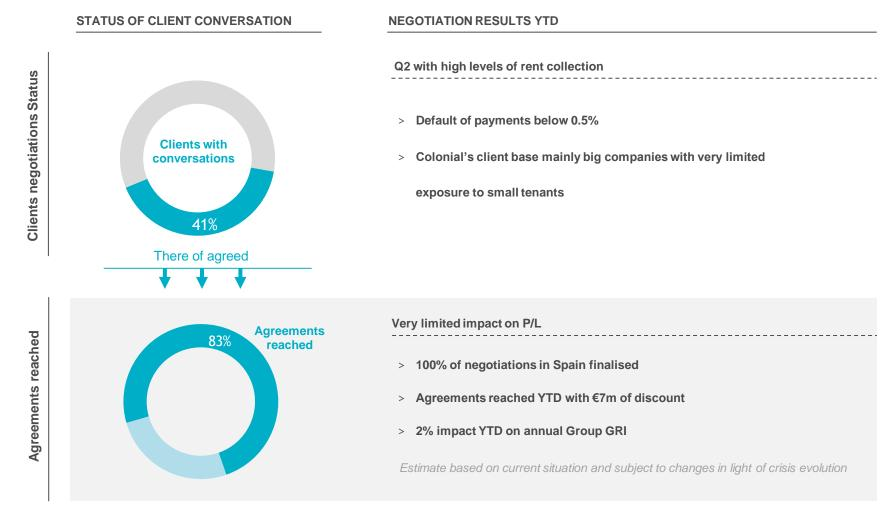
Proactive management in key areas of the company

MARCH	APRIL	MAY	JUNE	JULY
Implementation of covid-19 protocol within our buildings	Increased liquidity through the signature of 200€m sustainable loan	Rating agencies S&P and Moody's confirm credit rating, BBB+ and Baa2	Pre-letting of Marceau Goldman Sachs	Logistics Disposal Settlement of Call Option signed in 2019
Disposal of 2 non-core assets with >20% premium	More than 3,000 sqm signed, +10% vs ERV +50% release spread	500€m of bond issuance, increasing liquidity above €2,500m	Agreements fully reached with clients in Spain, 2% impact of 2020 GRI	Solid Q2 20 Results
Postponement of capex program €60M (Mendez Alvaro)		Release of Q1 results, with vacancy rate at 2%	Stable dividend of 20 €Cts /share approved by AGM	

O2 Covid-19 - Client Management COVID-19 - Agreements & discounts

Colonial

- > Conversations with circa 41% of clients
- > Agreements almost finalized Spain with agreements on all files
- > Discounts in very limited cases: 2% impact YTD on annual GRI



O2 Covid-19 – Client Management COVID-19 – Agreements & deferrals



- > Agreements almost finalized Spain with agreements on all files
- > Deferrals in exchange of longer-term maturities
- > Secured future GRI of €40m YTD through longer maturities





Scarcity in Prime Product





03 Market

CBD Rental Market

- **Colonial**
- > In the three markets, 2Q 2020 rental prices continued in line with prior quarter for prime location assets
- > CBD rental transactions decreased due to COVID-19 crisis and the scarcity of grade A product

LONA	Colonial	Diagonal 609 Prime CBD	28 €/sqm/month	1,245 sqm		Diagonal 616 Prime CBD	26 €/sqm/month	1,063 sqm
BARCELONA	Colonial	Diagonal 409 Prime CBD	25 €/sqm/month	510 sqm	Colonial	Diagonal 682 Prime CBD	25 €/sqm/month	322 sqm
MADRID		Velázquez 34 Prime CBD	37 €/sqm/month	968 sqm		Serrano 47 Prime CBD	41.5 €/sqm/month	329 sqm
MAE		Hermosilla 11 Prime CBD	37 €/sqm/month	196 sqm		Torre Picasso Prime CBD	35 €/sqm/month	330 sqm
IIS		83 Marceau Prime CBD	+++ €/sqm/year	6,500 sqm		16 Matignon Prime CBD	860 €/sqm/year	1,500 sqm
PARIS		39 Tour Mabourg Prime CBD	820 €/sqm/year	1,700 sqm		36 La Fayette Prime CBD	760 €/sqm/year	5,400 sqm

Source: Cushman & Wakefield

Investment Markets – prime remains resilient



(1) Market consultants in Spain report gross yields and in France they report net yields 10 year Bond as of 31 December 2019

08 09 10 11 12 13 14 15 16 17 18 19 20

Source: JLL, CBRE & Bloomberg

08 09 10 11 12 13 14 15 16 17 18 19 2Q

0bp



Unparalleled exposure to CBD



Letting activity remains solid in Q2 2020 - Contracts signed in good terms



⁽¹⁾ Annualized figures of signed contracts

²⁾ Rental prices signed vs ERV 12/19

⁽³⁾ Maturity until expiry of the contract

⁽⁴⁾ Financial vacancy calculated according to EPRA methodology

⁵⁾ Rental prices signed vs previous rents

Letting activity remains solid in Q2 2020

Colonial

- > More than 28,000 sqm signed in Q2 2020
- > Covid19 months 2^{on} quarter letting activity higher than 1st quarter (PreCovid)
- > Solid rental levels with healthy maturities

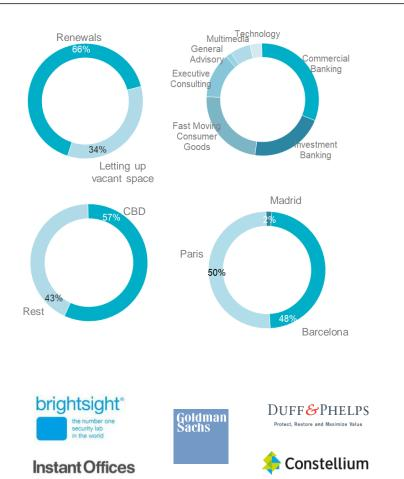
SQM SIGNED 1H 2020

	Madrid & Barcelona	<u>Paris</u>	Group
Q1 2020 – Pre Covid	12,398	1,141	13,539
Q2 2020 - Covid	14,186	14,523	28,709

KPIs Q2 2020

	Madrid & Barcelona	<u>Paris</u>	Group
First Exit	2 years	10 years	6 years
Maturity ¹	3 years	12 years	7 years
Release Spread	+54%	+14%	+32%
ERV Growth	+10%	+12%	+11%

LETTING MIX Q2 2020

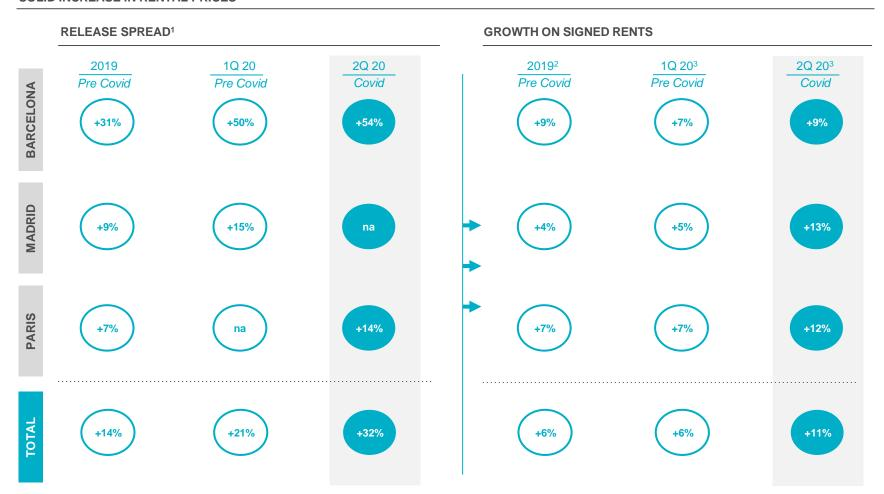


Colonial

Rental Price levels remain solid in 2Q 2020

- > Price levels remain solid in every segment
- > Releases Spreads double digit in Spain & France
- > Rental Prices +11% vs ERV 12/19

SOLID INCREASE IN RENTAL PRICES



- (1) Signed rents vs previous contracts (renewals)
- 2) Signed rents vs 12/18 ERV (new lettings & renewals)
- 3) Signed rents vs 12/19 ERV (new lettings & renewals)

Rental Price levels remain solid in 2Q 2020

GROWTH ON SIGNED RENTS¹

Diagonal 609



Sant Cugat



Castellana 163



Marceau



Torre BCN



Washington Plaza



RELEASE SPREAD²

Via Augusta



Diagonal 609-615



Washington Plaza



- (1) Signed rents vs 12/19 ERV (new lettings & renewals)
- (2) Signed rents vs previous contracts (renewals)

Letting activity remains solid in April & May 2020

Colonial

- > Unique asset in Paris Prime location
- > Project design with the highest environmental standards
- > Pre-let of more than 6,000 sqm with AAA tenants

PRIME ASSET IN PRIME POSITION













RESILIENT PRODUCT ATTRACTING TOP TENANTS

Top Tenants

- > More than 6,000 pre-let with Goldman Sachs for its Paris HQ
 - 12 years lease with 9 years with mandatory compliance
 - Remarkable transaction with very satisfactory terms
 - Unique/ flexible product to attract and retain talent
- > Just 1,400 sqm left available, project delivery in 2H 2021

The Best Product

- > Unique location, at 150 meter from Place de l'Étoile.
- > Fully redesigned by French talented Dominique Perrault's architect.
- > Six-storey property features an interior courtyard and terraces offering outstanding views of the Arc de Triomphe.
- > Hybrid building offering meeting areas and high-quality services
- > Best environmental standards with highest technical performances.



Vacancy at very healthy levels in every segment

- > Group & Office portfolio vacancy at a healthy 4%
- > Paris at 2% excluding 103 Grenelle entry into operation
- > Group at 3% vacancy excluding 103 Grenelle entry into operation

EPRA VACANCY



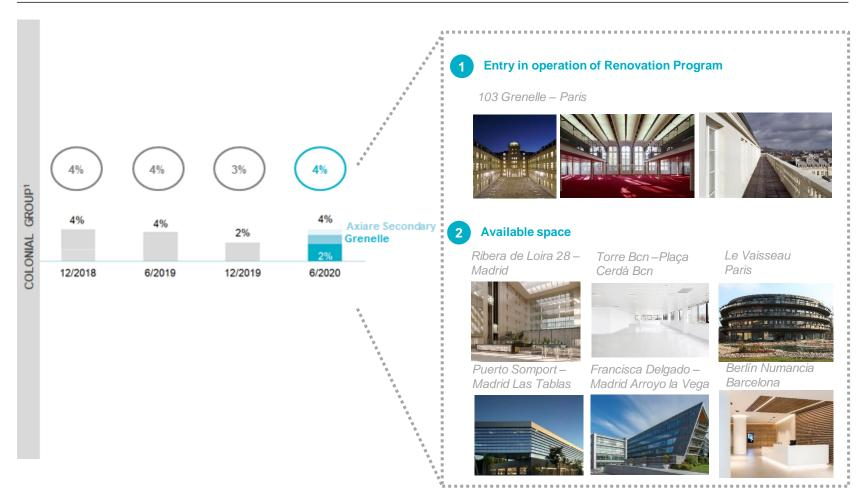
(1) EPRA Vacancy office portfolio



Vacancy at very healthy levels in every segment

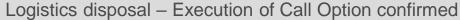
- > Group & Office portfolio vacancy at 4%
- > 1% of new vacancy due to entry in operation of Renovation Program asset Grenelle
- > Available space in Madrid and Barcelona, mainly in secondary locations

EPRA VACANCY



⁽¹⁾ EPRA Vacancy office portfolio


⁽²⁾ EPRA Vacancy including all uses



Colonial

- > Settlement of Call Option signed in 2019
- > €100m cash proceeds in July
- > €64m cash proceeds in Q4 2020

LOGISTICS PORTFOLIO DISPOSAL



LOGISTICS PORTFOLIO DISPOSAL - SECOND PHASE

In August 2019 Colonial signed the disposal of its logistics portfolio which included a call option for part of them

In July 2020, the call option has been executed:

- > It includes 7 assets with 159,000 sqm in the first and second ring of Madrid
- > The assets include more than 150 decks, cross docking warehouses and more than 1,000 parking units
- > The 7 assets have Bream or Lead energy efficiency certificates

Settlement of Call Option signed in 2019

- > €100m cash proceeds in July 2020
- > €64m cash proceeds in Q4 2020



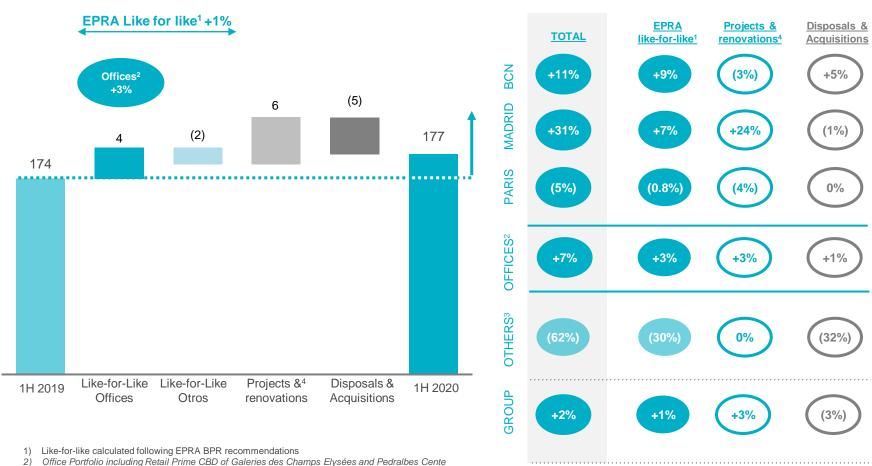
A good start into the year 2020 with solid financials

05 Financial performance Strong top line growth

Colonial

- > Gross Rental Income +2% and +1% like for like
- > Office portfolio GRI +7% and +3% like for like
- > Madrid and Barcelona outstanding GRI growth

GROSS RENTAL INCOME - €M



- Logistic Portfolio, Axiare Retail Secondary and Hotel Indigo in Paris
- Including indemnities

Like-for-like rental growth price driven

Colonial

Volume

+0.5%

STRONG EPRA LIKE-FOR-LIKE GROWTH

Price

+1.8%

EPRA like-

for-like1

+1%

+3%

TOTAL

- > Like-for-like growth largely driven by rental price increases
- > Barcelona fully price driven
- > Madrid growth driven by a combination of price and volume

GROSS RENTAL INCOME - €M

GRI LIKE-FOR-LIKE OF +1%

- Madrid with +7% like-for-like Important rental price increases combined with solid letting up of vacant spaces
- Barcelona with +9% like-for-like Fully rental price driven

DFFICES² Paris with (1%) like-for-like BCN +9% Rental price compensates volume decrease MADRID **PARIS** (8.0)¹ Like-for-like variance calculation based on EPRA best practice methodology ² Office portfolio + Prime retail of Galeries Champs Elysées and Pedralbes Centre

²⁷



NRI like for like growth at +5% like for like

- > Net Rental Income like-for-like increase at +4%, +5% like for like
- > Barcelona and Madrid with outstanding NRI growth
- > Like-for-like growth in 1H20 accelerating by 95 bp YoY

LIKE-FOR-LIKE VARIANCE¹ - NRI

LFL IN NET RENTAL INCOME FURTHER STRENGTHENED **NRI LFL GROWTH ACCELERATING GRI NRI** TOTAL +4% OFFICES² 4.5% +95bp 3.5% +5% BCN +14% MADRID 1H 2019 1H 2020 +16% LFL LFL **PARIS** (0.8%)(1.1%)

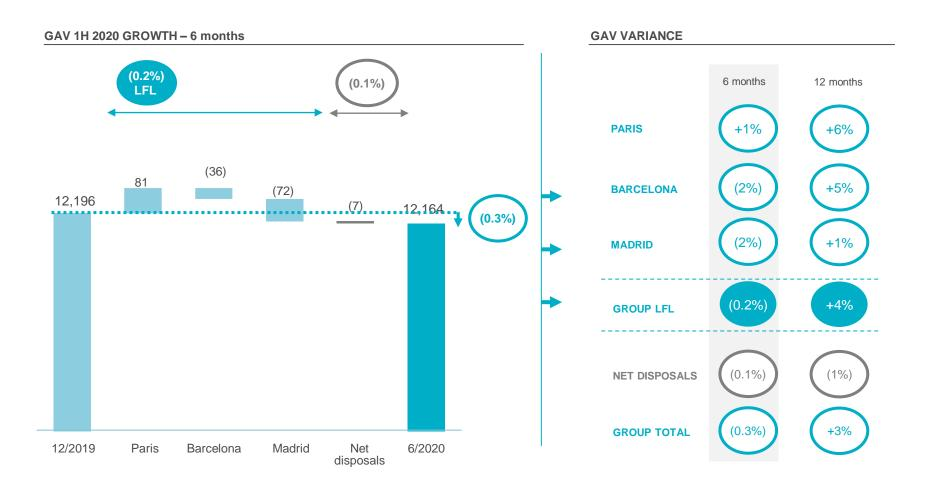
¹ Like-for-like variance calculation based on EPRA best practice methodology

² Office portfolio + Prime retail of Galeries Champs Elysées and Dau Pedralbes



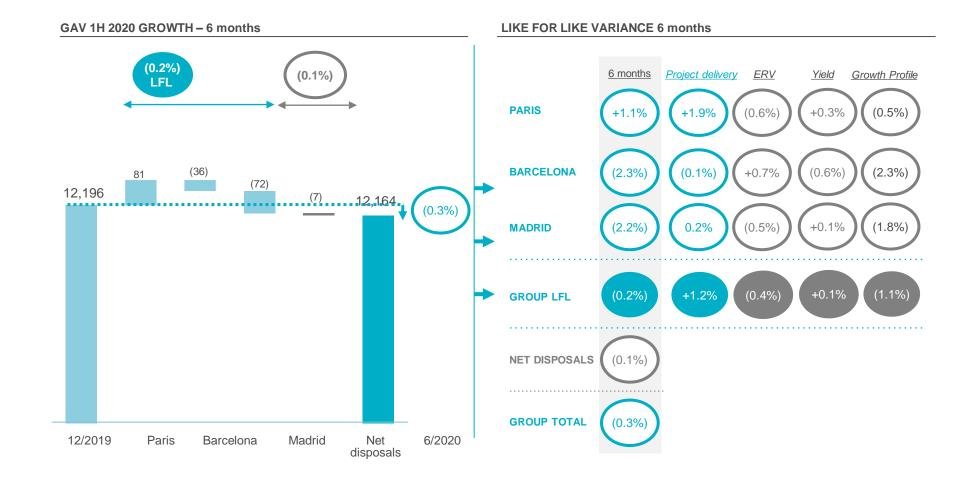
Strong underlying growth in Asset Values

- > Gross Asset Value of €12,164m (€12,773m including transfer costs)
- > +4% like for like YoY growth, flat in 6 months
- > Paris outstanding with +6% like for like YoY (+1% in 6 months)



Strong underlying growth in Asset Values

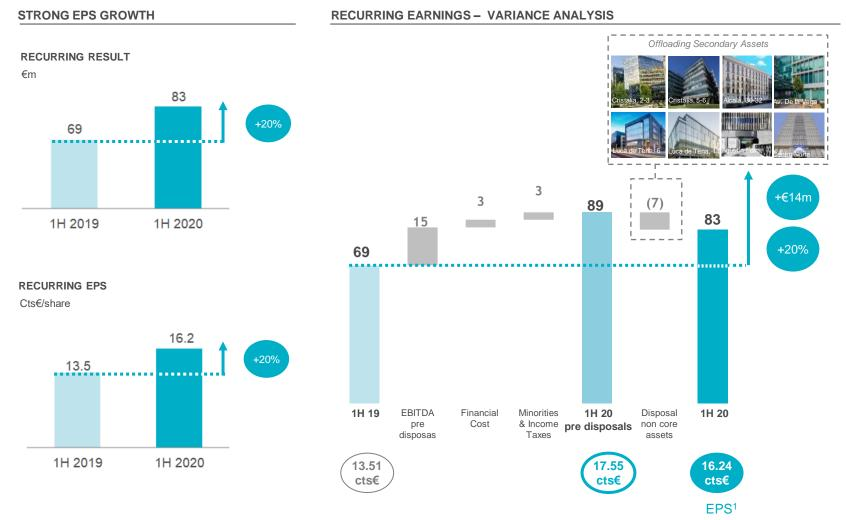
- > (0.2%) like for like Capital Value Growth in 1H 2020
- > Positioning in Paris CBD offsetting slight decline in Spain
- > Strong Alpha component of +1.2% (Project Delivery)



Financial performanceProfitable growth with enhanced quality

Colonial

- > High double digit recurring EPS growth
- > NRI growth the main profit driver
- > Non-Core Disposals enhancing the quality of returns



Profitable growth with enhanced quality

Colonial

- > Recurring Earnings is high double digits
- > Stabel dividend based on strong cash flow generator
- > Net profit at €(26)m driven by asset revaluation

PROFIT & LOSS ACCOUNT

Results analysis - €m	1H 2020	1H 2019	Var.
Gross Rents	177	174	2%
Recurring EBITDA	146	138	6%
Recurring financial result	(42)	(45)	
Income tax expense & others - recurring	(5)	(6)	
Minority interests - recurring	(17)	(19)	
Recurring Earnings	83	69	20%
Asset revaluation & Capital Gains	(105)	361	
Non-recurring financial result & MTM	(3)	(8)	
Income tax & others - non-recurring	(3)	(25)	
Minority interests - non-recurring	2	(59)	
Profit attributable to the Group	(26)	338	(108%)
Recurring Earnings - €m	83	69	+20%
Nosh (mm)	508	508	-
EPS recurring - Cts€/share	16.24	13.51	+20%

STRONG DPS GROWTH



DIVIDEND PER SHARE

Cts€/share



Ongoing access to debt markets and liquidity

- > Investment Grade Rating confirmed
- > €200m of ESG loan signed in Spain and €150m in France
- > €500m successful bond issuance in France

Investment Grade Rating Confirmed

Credit Rating confirmed

- √ S&P maintains rating at BBB+
- ✓ Moody's maintains rating at Baa2



New loans signed

New ESG Ioan in Spain - €200m

- ✓ Top tier international banks
- ✓ All in cost of 137 bp
- ✓ Linked to GRESB rating





Revolving Credit Facility in France - €150m

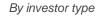
- ✓ Increased amount with €150m
- ✓ Extension of maturity until 2025
- ✓ Unsecured debt

Bond issuance in France

Successful issuance in bond market

- √ €500m
- √ 1.5% fixed coupon
- √ 7 years maturity
- √ 4x oversubscription
- √ 60% allocation in France





Colonial



A solid capital structure

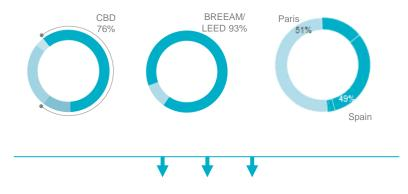
Colonial

- > An unparalleled high-quality collateral diversified in three cities
- > A solid financial structure with competitive financing costs
- > A strong credit profile

FIRST CLASS COLATERAL

More than €12bn of high quality assets

- 1. Strong CBD exposure with prime product
- 2. Highest sustainability standards
- 3. Adequate diversification



Strong credit profile with solid investment grade rating

STANDARD &POOR'S	Rating Standard & Poor's BBB+ Stable Outlook	

Moody's	Ra
MOODYS	Baa2

Rating Moody's

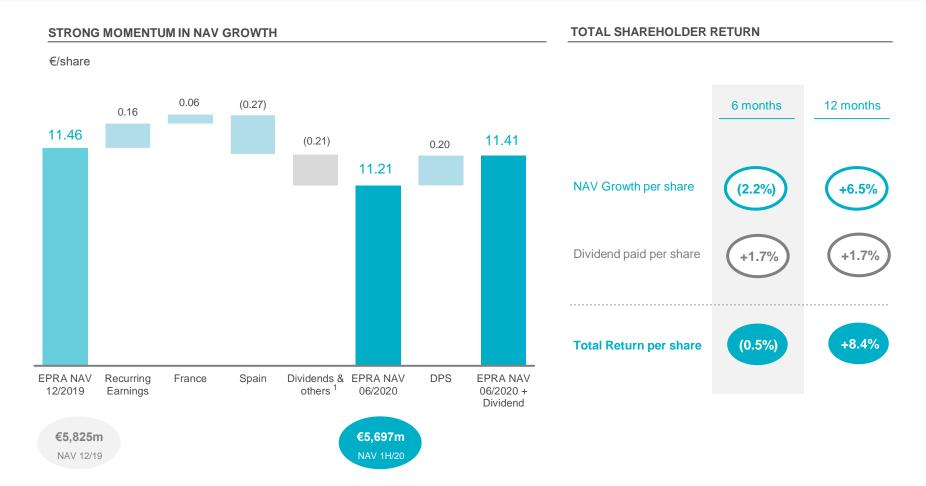
Baa2 Stable Outlook

A SOLID CAPITAL STRUCTURE

	31/12/2019	30/06/2020
GAV	€12,164m	€12,196m
Cash	€217m	€773m
Net Debt	€4,609m	€4,644m
Group LTV	36.1%	36.6%
Debt Maturity Group		4.8 years
Debt Maturities 2020-21 - €m		€352m ⁽¹⁾
Non-Mortgage debt		95%
Cost of Debt Group		1.69%
Cash		€773m
<u>Undrawn Balances</u>		<u>€1,715m</u>
Liquidity		€2,488m
Debt coverage 20/21		6x



- Solid Total Shareholder Return
- > +8.4% Total Annual Shareholder Return YoY, flat in 6 months
- > EPRA NAV of 11.21 €/share, +6.5% YoY
- > EPRA NAV per dividend of 11.41€/share, flat vs 12/19

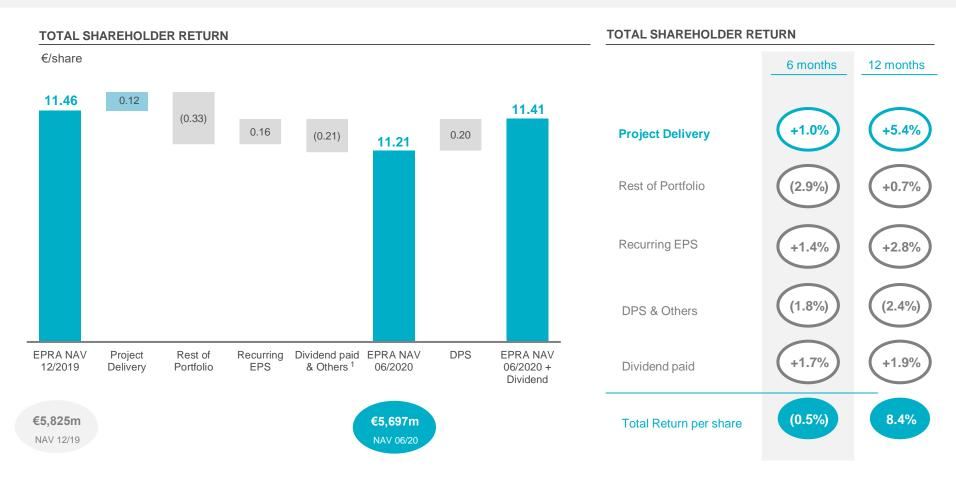


05 Financial performance



"Alpha" approach providing resilience in downturns

- > Total Return (NAV pre dividend) almost flat vs 12/19 and +8,4% YoY
- > Project Delivery providing asset value growth +5% YoY and +1% vs 12/19
- > Recurring EPS providing cash flow base for dividend



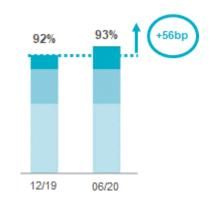


Strong Commitment on ESG & Decarbonization

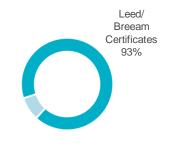


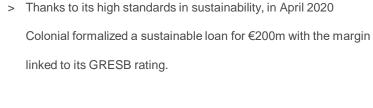
MAXIMUM ENERGY EFFICENY STANDARDS

Portfolio with Leed/Breeam1 - value



Portfolio with Leed / Breeam¹ 2019



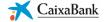




GREEN FINANCING

More than €350m of ESG loans







Breeam Certificates - Value

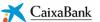






> Together with the sustainable loans from 2019 which amount to €151m, to date Colonial has issued €351m of sustainable financing.



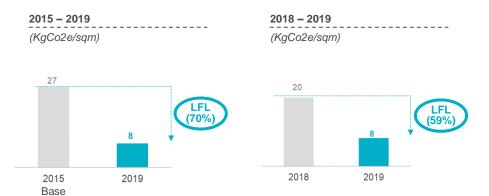



38 GAV Office Portfolio in operation

COLONIAL ALIGNED WITH PARIS AGREEMENT

- > Objective of carbon neutral portfolio in 2050
- > Objective of a 75% carbon reduction until 20301

CARBON EMISSIONS - PORTFOLIO LIKE FOR LIKE





Year

SIGNIFICANT REDUCTION OF THE CARBON FOOTPRINT

SCOPE 1, 2 & 3 – ABSOLUTE FIGURES- (tCO2e)

2019 2018 Var. BARCELONA 9,756 (41%) 5,767 MADRID 14,623 9,198 (37%) **PARIS** 3,509 3,981 (12%) TOTAL (35%)28,360

Office portfolio in operation

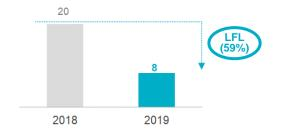
SCOPE 1 & 2 - FIGURES LIKE FOR LIKE

CARBON EMISSIONS - (tCO2e)



CARBON EMISSIONS- (KgCo2e/sqm)

Portfolio like for like





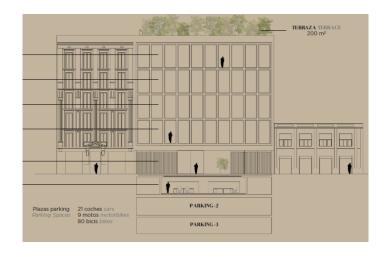
Opportunity to build the 1st Wood Office Building in Spain

- > Small premise of 2,500sqm above ground
- > Good location in the 22@ area of Barcelona
- > JV partnering with Family Office of Barcelona, current owner of the land & project

ESG Investment – "Decarbonization Laboratory"

- > A building of wood has significant advantages in reducing the carbon footprint
 - Circa 50% in carbon emissions during construction
 - Waste reduction modular property with many prefabricated parts
 - Significant carbon storage (through wood structure)
 - Reduced mass to be heated / cooled
- > Trade-off Decarbonization vs. Economics
 - A wood building seems to have higher construction costs
 - However, construction should be faster
 - Clear economic trade-off





LOBBY



Non Financial Highlights - ESG Located in 22@, one of the fastest-growing business districts in Spain

WittyWood - Barcelona 22@

- > First office building built entirely of wood in Spain
- > Located in 22@, Barcelona's burgeoning technological district, home to over 8,800 firms
 - > Plot is situated in one of Barcelona's 22@ most dynamic areas: Poblenou's Rambla
 - > Surrounded by multinational companies (e.g. Glovo, General Electric) and flex Buildings
- > Excellent public transport services and amenities in the vicinity















A diversified Core CBD Portfolio with a strong balance sheet



RESILIENCE THROUGH PRIME POSITIONING

- 1 A super Core CBD Portfolio
- 2 AAA Clients with strong solvency
- 3 A defensive Project Pipeline
- 4 Flight to quality

- 1 A Super Core CBD Portfolio
- > Colonial as largest office owner in the City Center of Madrid, Barcelona and Paris
- > Strong market share in CBD
- > Prime positioning enhances resilience

BARCELONA

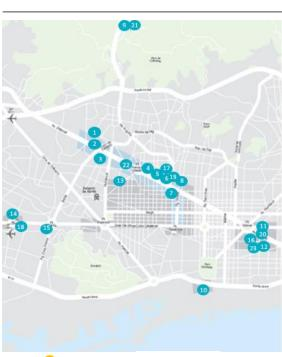
MADRID

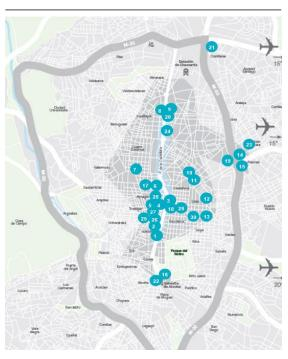
PARIS

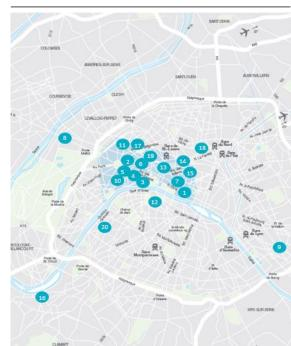
Colonial Portfolio - max rent signed

Colonial Portfolio - max rent signed

Colonial Portfolio - max rent signed







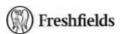




ALLEN & OVERY















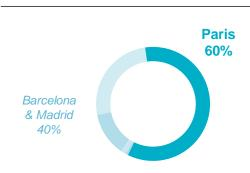




COTY

- 1 A Super Core CBD Portfolio in Paris
- > Strong footprint in Paris through SFL
- > Unparalleled CBD exposure, far beyond any other peer
- > Strong fundamentals in the city centre of Paris with significant lack of supply

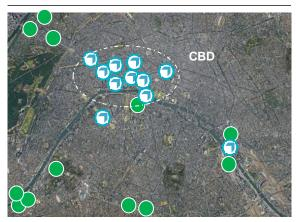
STRONG FOOTPRINT IN PARIS ...



- > €7,2Bn exposure to super prime
- > 98,5% of portfolio inside Paris city centre

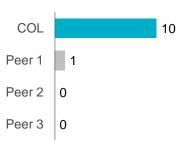


WITH UNPARRALLELED CBD EXPOSURE ...





Assets in CBD > 15,000 sqm

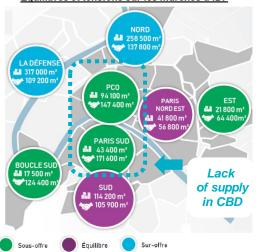


Source: Colonial and website of peers

BENEFITTING FROM STRONG FUNDAMENTALS

- > Paris CBD market with 1.6% vacancy
- > Less than 150.000 sqm of high quality supply in the City Center
- > Long term take-up well above current supply

Equilibres et tensions sur les marchés d'IDF



Volume d'offres >5 000m² neuves / restructurées livrées en 2020-2021

Volume moyen (2010-2019) de transactions >5 000m² neuves / restructurées sur 2 ans

Source: CBRE / Immostat



- 1 A Super Core CBD Portfolio with solid valuationn levels
- > Prime Yields at very attractive spreads compared to reference rates
- > Colonial portfolio at prudent valuation levels
- > Prime product with defensive metrics

VALUATION YIELDS (1)



SPREAD VALUATION YIELDS (1)



CAPITAL VALUE - €/sq m



⁽¹⁾ Market consultants in Spain report gross yields and in France they report net yields

(2) Portfolio in operation (3) According to JLL



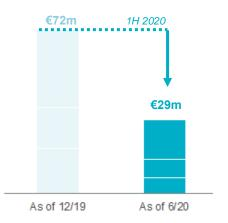
- 1 A Super Core CBD Portfolio Investment transactions since Covid-19 crisis
- > Investment market for CBD Offices remains active
- > Markets continues with solid transaction prices YTD

	The state of the s	7 rue de Téhéran	CBD Prime	€210m	7,000 sqm	2.6% Yield
PARIS		46 av. Grande-Armée	CBD	€200m	7,600 sqm	€26,000/sqm
PAF		8 rue Saint-Sabin	CBD	€115m	4,900 sqm	3.15% Yield
		Strong activity with 4 prime CBD deals in the market	Core / Core + Value Add	Americans and long term German investors with high willingness to pay		Yields ≈2.6%
MADRID		Velázquez 34 (incl. retail areas)	CBD Prime	€120m	7,535 sqm	€15,928/sqm
		Fernando El Santo 20	CBD	€42m	3,798 sqm	€11,058/sqm

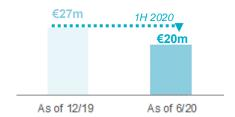
CONTRACT PORTFOLIO 2020 MATURITIES - DELIVERY YTD ON TRACK

SIGNIFICANT IMPROVEMENT YTD

Pending maturities 2020

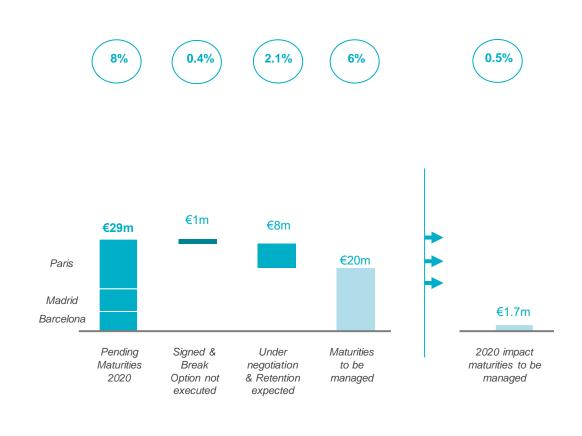


Maturities to be managed 2020



2020 MATURITIES MANAGEMENT ON TRACK

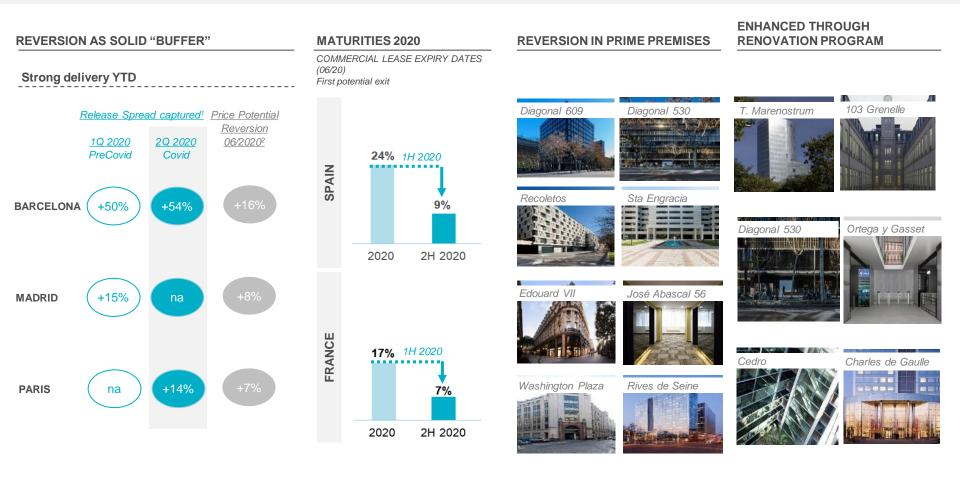
% on annualized 6/20 Group GRI



2 AAA Clients with strong solvency

Colonial

- > Reversion as solid cash flow "buffer"
- > Contract Portfolio under-rented
- > Delivery of high release spreads YTD



¹⁾ New rents signed vs previous

²⁾ Market rents vs current passing rents as of 12/19



A defensive project pipeline

Close to €30m of pre-let secured

- > Significant Pre-let level with AAA tenants
- > Top Product in unique locations

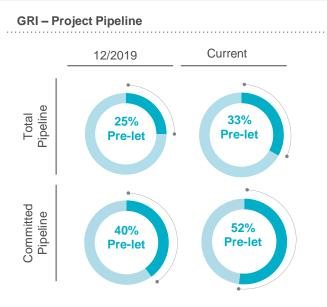
Pro	ject	Committted	I City	% Grou	p Delivery	GLA (sqm)	Total ¹ Cost €m	Yield on Cost
1	Castellana, 163	✓	Madrid CBD	100%	Delivered 87% Pre-let	10,910	52	7.5%
2	Diagonal 525	✓	Barcelona CBD	100%	1H 21 100% Pre-let	5,710	39	5.1%
3	Miguel Angel 23		Madrid CBD	100%	1H 21	8,036	66	5.9%
4	83 Marceau	✓	Paris CBD	82%	2H 21 80% Pre-let	9,600	151	5.5- 6.0%
5	Velazquez 88	✓	Madrid CBD	100%	1H 21	17,239	113	7.7%
6	Biome	✓	Paris City Center	82%	1H 22	24,500	283	5.0%
7	Plaza Europa 34		Barcelona	50%	2H 22	14,306	42	7.0%
8	Mendez Alvaro Campus		Madrid CBD South	100%	2H 22	89,871	300	7.9%
9	Sagasta 27		Madrid CBD	100%	2H 22	4,481	23	7.0%
10	Louvré SaintHonoré	✓	Paris CBD	82%	2023 100% Pre-let	16,000	208	7.7%
TO	TOTAL OFFICE PIPELINE 200,653 1,277 6.7%							

Total Cost Finished Product = Acquisition Cost/ Asset Value pre Project + future Capex

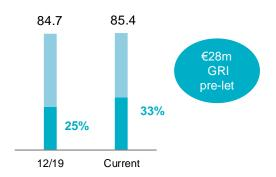


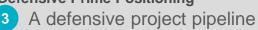












T Colonial

Yield on cost confirmed and enhanced

- > Significant Pre-let level with AAA tenants
- > Top Product in unique locations

Pro	ject	Committted	d City	% Group	Delivery	GLA (sqm)	Total ¹ Cost €m	Yield on Cost
1	Castellana, 163	✓	Madrid CBD	100%	Delivered 87% Pre-let	10,910	52	7.5%
2	Diagonal 525	✓	Barcelona CBD	100%	1H 21 100% Pre-let	5,710	39	5.1%
3	Miguel Angel 23		Madrid CBD	100%	1H 21	8,036	66	5.9%
4	83 Marceau	✓	Paris CBD	82%	2H 21 80% Pre-let	9,600	151	5.5- 6.0%
5	Velazquez 88	✓	Madrid CBD	100%	1H 21	17,239	113	7.7%
6	Biome	✓	Paris City Center	82%	1H 22	24,500	283	5.0%
7	Plaza Europa 34		Barcelona	50%	2H 22	14,306	42	7.0%
8	Mendez Alvaro Campus		Madrid CBD South	100%	2H 22	89,871	300	7.9%
9	Sagasta 27		Madrid CBD	100%	2H 22	4,481	23	7.0%
10	Louvré SaintHonoré	✓	Paris CBD	82%	2023 100% Pre-let	16,000	208	7.7%
то	TOTAL OFFICE PIPELINE 200,653 1,277 6.7%							

¹ Total Cost Finished Product = Acquisition Cost/ Asset Value pre Project + future Capex







Group GRI Secured Proforma I Rest of pipeline Full project reversion

Yield On Cost - Project Pipeline

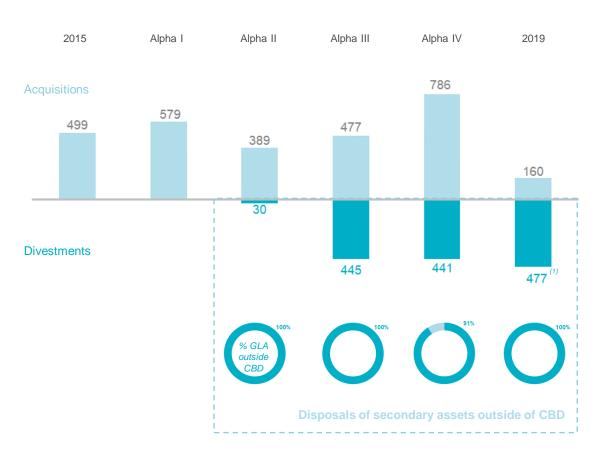
83 Marceau	5.2%	5.5-6%
Total Pipeline	6.6%	6.7%

¹ Topped-up GRI as of 6/20 excluding logistis & Castellana 163



- 4 Flight to quality through active asset management
- > Ongoing flight to quality through disciplined capital allocation
- > Disposal of non-core asset for €1.4bn
- > Increasing the prime exposure and defensive profile of our portfolio

INVESTMENTS & DIPOSALS SINCE 2015 - €m



Disposal on 1H 2020

Logistics Disposal Settlement of Call Option signed in 2019

Hotel Mojacar disposal Price of €8.4m

+22% vs. 12/19 GAV









SOLID FIRST HALF RESULTS

- > Total Shareholder Return 2019 of +9% YoY
- > Net Asset Value €11.21/share (€11.41/share pre-dividend)
- > A prime CBD portfolio with defensive value
 - ✓ Total Group: (0.2%) like-for-like in 6 months
 - ✓ Paris +1% like-for-like in 6 months
- > Solid growth in Income
 - ✓ GRI of €177m, +2% & 1% like-for-like
 - ✓ Solid growth in NRI, +5%, +4% like-for-like
- > Recurring earnings of €83m, +20% YoY
- > Recurring EPS of €16.24cts. per share, +20%

SOLID FUNDAMENTALS - RESILIENT PRIME POSITIONING

- > Scarce supply of high quality product
- > Q2 2020 Letting activity in good terms
 - ✓ Rents signed +11% vs ERV 12/19
 - √ +32% Release Spread
 - ✓ Occupancy at healthy 96%
- > Project Pipeline with 33% pre-lets
- > Investment markets for prime product remain active



MSCI European Property Investment Award



- > Colonial awarded for the 4th year in a row by MSCI as best performing portfolio in Spain
- > Colonial outperformed the Benchmark in 2019 and over last 3 and 5 years
- > Spanish index benchmark made of 51 portfolios and 490 assets worth €19Bn

MSCI European Property Investment Award – Best Performer Spanish market 2019

> Colonial has been awarded as **Best Performing**

specialist portfolio in the Spanish market in 2019

- > Colonial outperformed the Benchmark in 2019
 and over last 3 and 5 years
- > Spanish index benchmark made of 51 portfolios and 490 assets worth €19Bn



European Property Investment Awards WINNER 2020



European Property Investment Awards WINNER 2019



European Property Investment Awards WINNER 2018

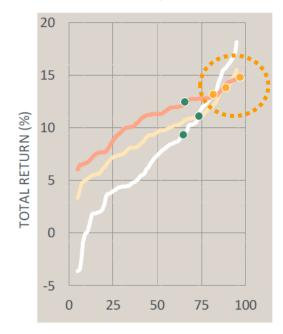
MSCI 🌐

European Property Investment Awards WINNER 2017

Colonial has been always among top performers

DISTRIBUTION OF PORTFOLIO ANNUAL RETURNS

ALL ASSETS - THE PAST YEAR VS 3,5 AND 10 YEARS AGO



PERCENTILE RANK

Source: MSCI



APPENDICES

Colonial

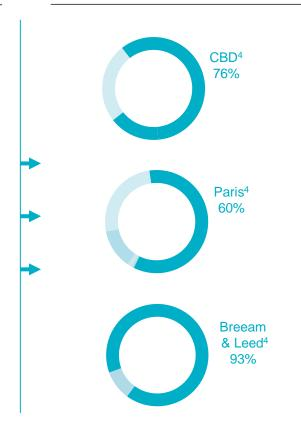
A solid platform to capture future growth

- > Solid intrinsic growth profile of CBD portfolio
- > Colonial well-positioned to capture reversion
- > Significant future value creation through CBD Project pipeline

Current Uplift Potential Passing GRI ¹ – (€m)

503 55 28 353 359 Logistic & ² Passing Passing Secured Renovation 3 Reversion STATIC Long term **FULL** Rest of GRI 06/20 Castellana GRI 06/20 POTENTIAL projects POTENTIAL Project Program Project Price & 163 Pipeline Pipeline Volume

PRIME POSITIONING 4



¹ Topped-up passing GRI

² Logistics portfolio available for sell

³ Renovation program & GLI under repositioning

⁴ Breakdown based on GAV 6/20

APPENDICES

Colonial

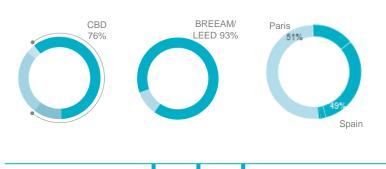
A solid capital structure

- > An unparalleled high-quality collateral diversified in three cities
- > A solid financial structure with competitive financing costs
- > A strong credit profile

FIRST CLASS COLATERAL

More than €12bn of high quality assets

- 1. Strong CBD exposure with prime product
- 2. Highest sustainability standards
- 3. Adequate diversification



Strong credit profile with solid investment grade rating

Rating Standard & Poor's

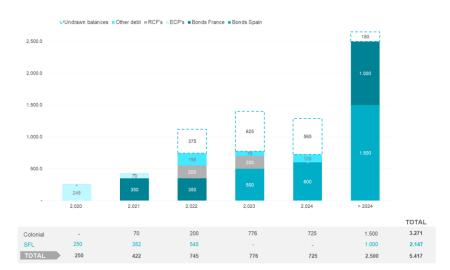
BBB+ Stable Outlook

Moody's

Rating Moody's Baa2 Stable Outlook

A SOLID FINANCIAL STRUCTURE

Capital Structure	31/12/2019	30/06/2020
Net Debt	€4,609m	€4,644m
Group LTV	36%	36.6%
Liquidity	€2,082m	€2,488m
Maturity Spain Maturity Group	5.6 years 4.9 years	5.1 years 4.9 years
Cost of Debt Group	1.63%	1.69%



APPENDICES



utopicus

Creation of Hybrid products – Fix, Flexible & Additional Services

- > Delivery of two new hybrid office buildings within Colonial's portfolio during 1H
- > Enhancement of user experience through the combination of flexible product and new contents
- > Prime locations and customer centric contents allows for talent attraction

NEW CENTERS IN Q120

Castellana 163 - Madrid

- > Prime location in the CBD of Madrid
- > 3,600 sqm of flexible space within a Colonial building
- New Hybrid product: combination of traditional and flexible offices in the financial area of Madrid

traditional flex





Flexibility Services Entrepreneurship

Training Community

Torre Marenostrum - Barcelona

- > Prime location in the 22@ of Barcelona
- > 3,850 sgm of flexible space in front of the sea
- New Hybrid product in the Barceloneta, a highly sought after
 neighbourhood for international companies and digital start-ups





Colonial



